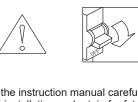
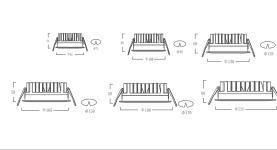


Fixture Type: LED Recessed Down Light DEGSON Series



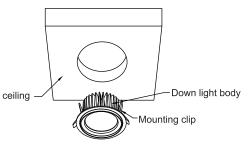
Please read the instruction manual carefully before commencing installation and retain for future reference; Please switch off the electricity at the mains before installation and operated by professional personnel.



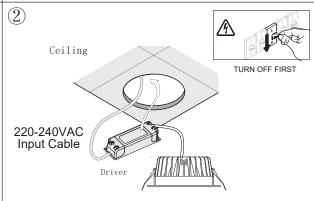
Production Dimension

(1)

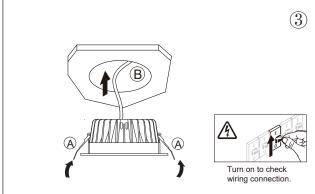




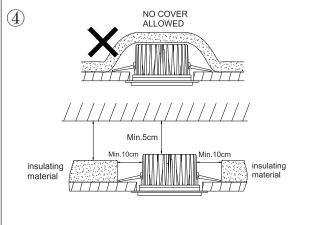
Cut off the mounting hole as sketch.



Connect the the load wire into the driver box's driver, and put the driver box into the ceiling as sketch.



Install the luminaires to the corresponding location and turn on electricity to check wiring connection, light up.



^{*}For more details, refer to the DEGSON data sheet.